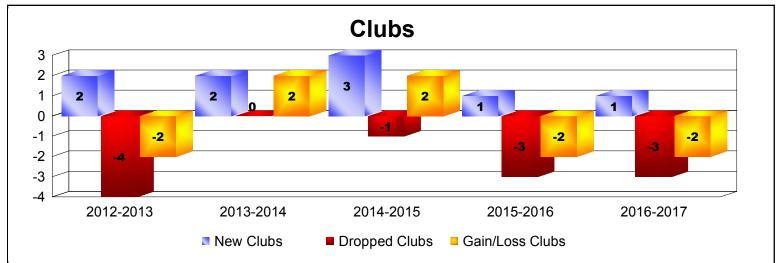
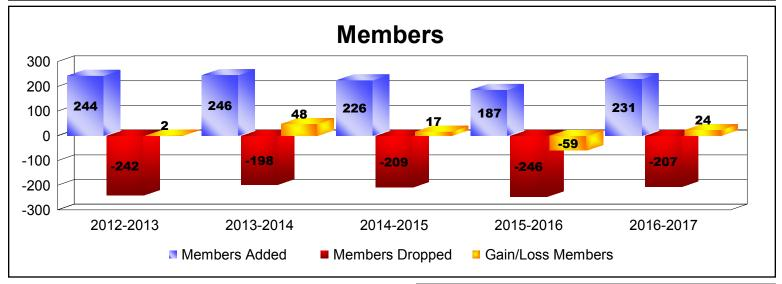
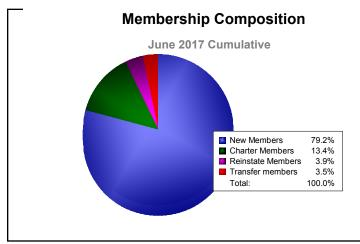
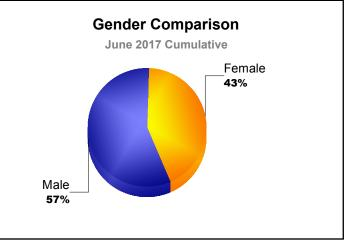
Year	New Clubs	Dropped Clubs	Gain/ Loss Clubs	New Members	Charter Members	Reinstate Members	Transfer Members	Total Member Added	Total Members Dropped	Gain/ Loss Members
2012-2013	2	-4	-2	161	55	17	11	244	-242	2
2013-2014	2	0	2	162	62	17	5	246	-198	48
2014-2015	3	-1	2	137	75	5	9	226	-209	17
2015-2016	1	-3	-2	144	30	9	4	187	-246	-59
2016-2017	1	-3	-2	183	31	9	8	231	-207	24
Average	2	-2	0	157	51	11	7	227	-220	6









MBR0065